This drawing is property of Spring City Elect. Mfg. and is issued to the recipient with the understanding that it shall not be copied, duplicated, passed on to unauthorized parties, no used for any purpose other than that for which it is specifically furnished except with Spring City's written permission.

SEE FINISH TABLE

BASE SPECIFICATIONS

STYLE: OLD DC MALL

HEIGHT:

15 1/2" 25" OCTAGONAL (FLAT TO FLAT) SLIP BASE PLEASE ADVISE BELOW BASE MATERIAL:

PLEASE ADVISE BELOW

LOCATED IN BASE SECURED WITH TAMPER PROOF HEX SOCKET SECURITY MACHINE SCREWS ACCESS DOOR:

SBODC-25-C_ CATALOG NO.:

BASE MATERIAL	CAT. NO.	
CAST ALUMINUM ALLOY ANSI 356 PER A.S.T.M. B26-95	Α	
AST IRON PER A.S.T.M. A48-83 CLASS 30	I	
CAST DUCTILE IRON PER A536-84 GRADE 65-45-12	D	

SHAFT SPECIFICATIONS

STYLE: 12'-0" (SHOWN) 29'-0" HEIGHT: MAX HEIGHT:

7 1/2" MAX. SHAFT O.D BASE: PLEASE ADVISE BELOW MATERIAL:

FINISH: PLEASE ADVISE BELLOW
GROUND STUD PROVISIONS: DRILL AND TAP INSIDE WALL OF BASE OPPOSITE ACCESS DOOR TO ACCOMMODATE A 1/4"-20 GROUND STUD (STUD SUPPLIED BY OTHERS)

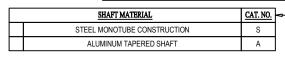
ANCHOR BOLTS: TO BE DETERMINED BASED ON LOADING REQUIREMENTS (FULLY GALVANIZED

WITH 2 GALVANIZED NUTS AND 2 GALVANIZED WASHERS PER BOLT)

BOLT PROJECTION: 5" REQUIRED

TENON: PLEASE ADVISE BELOW

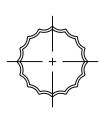
__-07.50-12.00-TN CATALOG NO .:



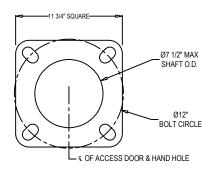
GAUGE	CAT. NO.
STEEL 7 GAUGE	G17
STEEL 11 GAUGE	G11
ALUMINUM .125" WALL	A12
ALUMINUM .188" WALL	A18

<u>TENON</u>		CAT. NO.
	2 7/8" DIA. X 3" HIGH	2.88-3.00
	3" DIA. X 3" HIGH	3.00-3.00
	3 1/2" DIA. X 3" HIGH	3.50-3.00
	4" DIA. X 3" HIGH	4.00-3.00
	X.XX" DIA. X X.XX" HIGH	X.XX-X.XX

<u>FINISH</u>	CAT. NO.
POWDER COAT - PLEASE ADVISE RAL #	U
PRIME PAINT THEN FINISH PAINT SHERWIN WILLIAMS - PLEASE ADVISE COLOR	W



16 SHARP FLUTE



BASE PLATE DETAIL



Spring City Electrical Mfg. Co.

HALL AND MAIN STREETS - P.O. BOX 19 - SPRING CITY, PA. 19475 PHONE (610) 948-4000 - FAX (610) 948-5577 - WWW.SPRINGCITY.COM

DESCRIPTION

THE OLD DC MALL 25" OCT. BASE & 16 SHARP FLUTE

